

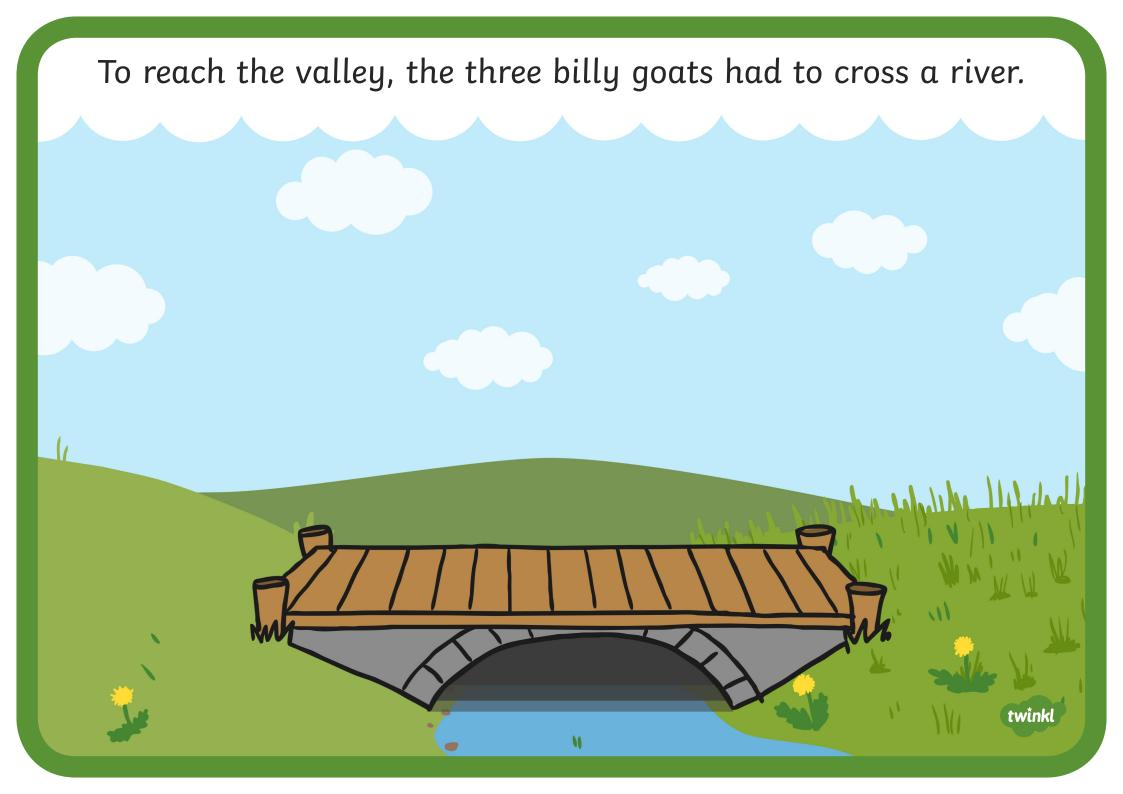
## The Three Billy Goats Gruff

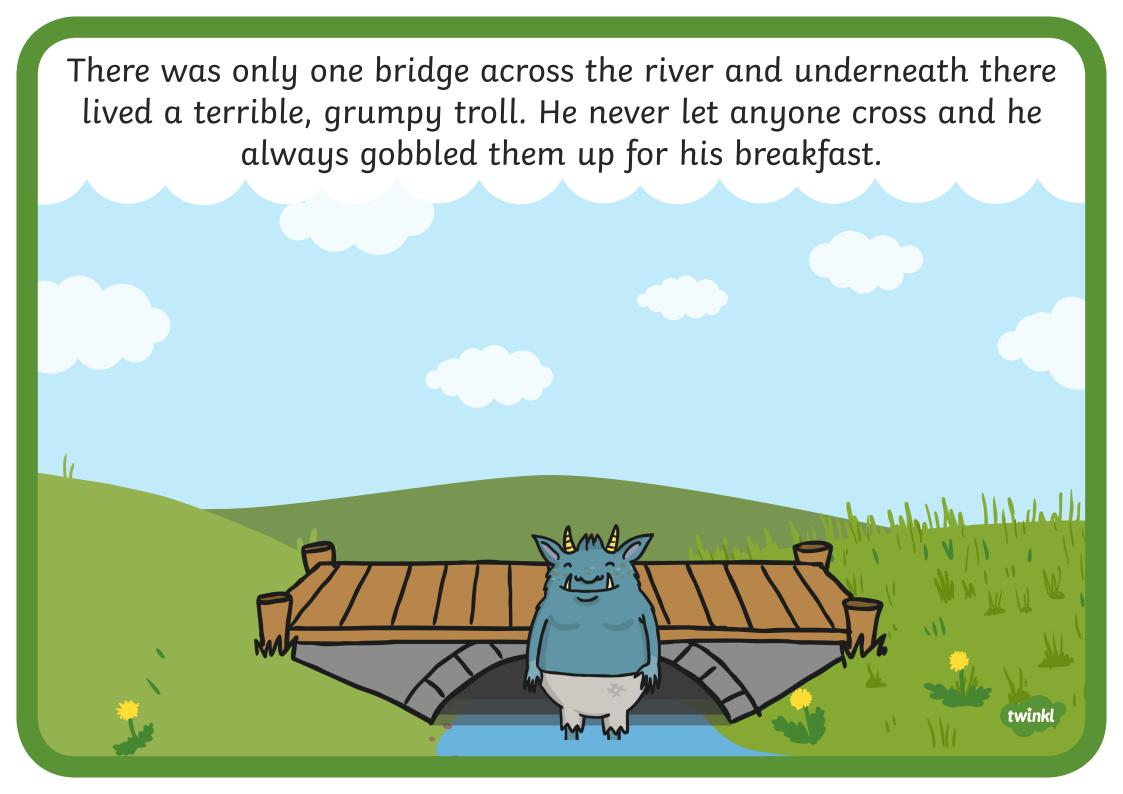














The three goats made a plan. The smallest Billy Goat Gruff was the first to get to the bridge. Trip-trap, trip-trap went his hooves as he walked across the bridge.









"Please don't eat me, I'm much too little," said the smallest Billy Goat Gruff. "My brother is coming after me and he is much bigger."












"Please don't eat me, I'm much too small," said the medium sized Billy Goat Gruff. "My brother is coming after me and he is much bigger."













"Oh no, you won't!" the biggest goat shouted and he lowered his horns and charged at the troll. Smack!


He butted him right over the edge of the bridge.











Trace the words below.

# g oats small

medium

big

grass

ralley





Trace the words below.


## hoves bridge tackle



#### The Three Billy Goats Gruff Word Mat




valley



goats



bridge











grass



twinkl





























# The Three Billy Goats Gruff Counting Worksheet

Count the pictures and write down the answers in the circles.







#### The Three Billy Goats Gruff Addition Sheet

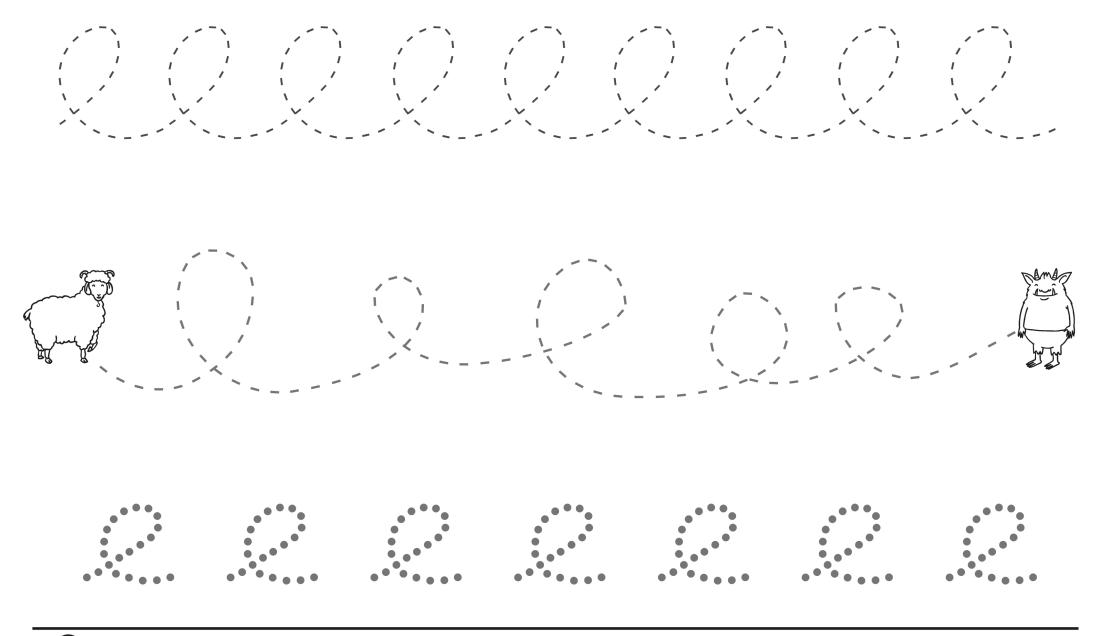
Write the answers in the circles.



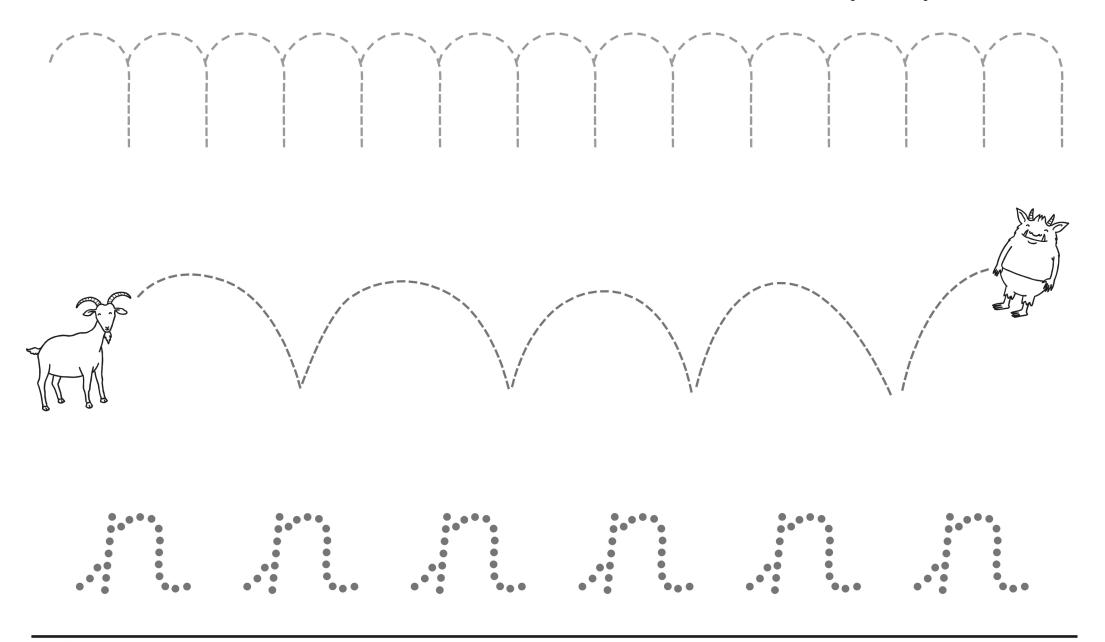
#### The Three Billy Goats Gruff Finger Puppets

Cut out the shapes and glue the ends together to make your finger puppets.













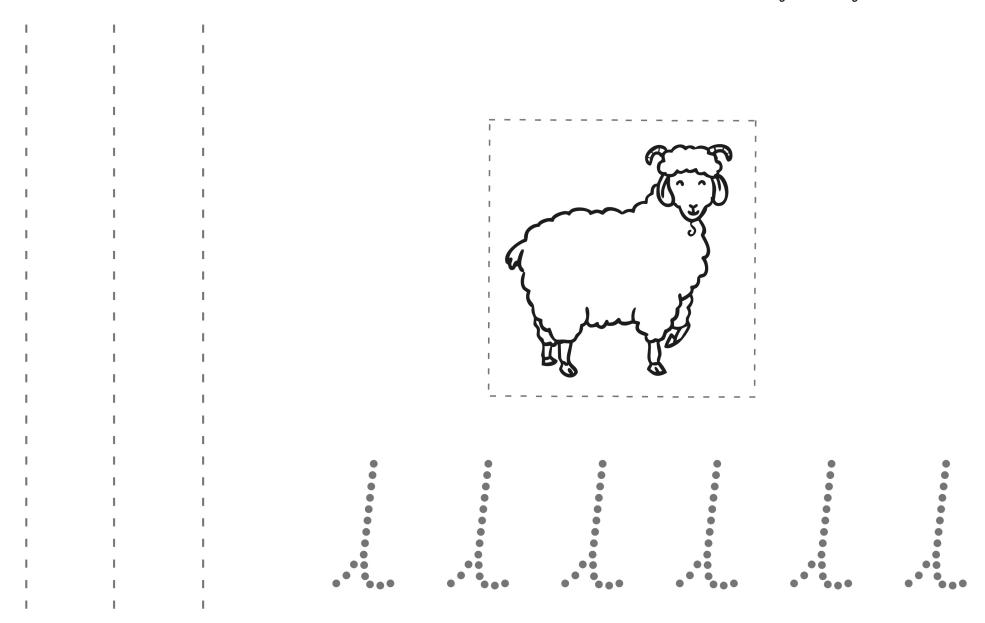




Pencil Control Worksheet - Trace the dotted lines as neatly as you can.










#### Cutting Skills Worksheet

Cut around the shapes, but be careful!








#### Cutting Skills Worksheet

Cut around the shapes, but be careful!







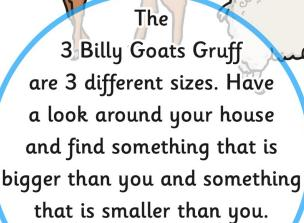




## The 3 Billy Goats Gruff Home Learning Challenge

The
Troll was very
unkind to the 3 Billy
Goats Gruff. Talk to a
grown up about the unkind
things he did and said. Try
and think of some things he
could do instead, to be
friendly to the 3 Billy
Goats Gruff.

Make a Troll. It could be a puppet, a picture, a collage, a model or something else completely different.




hat is smaller than you. Draw a picture of them both. Tell the story of the 3 Billy Goats Gruff to someone in your house. Remember to use different voices for all of the characters.



#### Size Matching Activity




Circle the picture that is the same size as the first picture.




Name\_

### Spot The Difference

There are 6 differences in the pictures below, can you find them?








### Spot The Difference

There are 6 differences in the pictures below, can you find them?






## The 3 Billy Goats Gruff Home Learning Challenge

The
Troll was very
unkind to the 3 Billy
Goats Gruff. Talk to a
grown up about the unkind
things he did and said. Try
and think of some things he
could do instead, to be
friendly to the 3 Billy
Goats Gruff.

Make a Troll. It could be a puppet, a picture, a collage, a model or something else completely different.



hat is smaller than you. Draw a picture of them both. Tell the story of the 3 Billy Goats Gruff to someone in your house. Remember to use different voices for all of the characters.





- 1. Find something that makes you happy.
- 2. Something to give someone else to make them smile.
- 3. Find one thing that you love to smell.
- 4. Find one thing you enjoy looking at.
- 5. Find something that's your favorite color.
- 6. Find something you are thankful for in nature.
- 7. Find something that you can use to make a gift for someone.
- 8. Find something that is useful for you.