St Paul's Peel C.E. Primary School





Term: Summer 1

Teacher & Year Group: Miss Newton, Class 3-4

Week 10



Home Learning

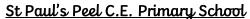
Hi class 3-4.

We are going into the 10th week now, I can't believe we have been out of the classroom for 10 weeks. I hope you are all well and have been trying your best with your work!

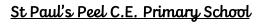
I have sent some more lessons for you to get on with and I hope you are regularly practicing your reading, handwriting and times tables.

I hope to see you all soon, Miss Newton ③

		<u>Daily Activities.</u>
		This week we are focusing on
	Monday	It is Bank Holiday Monday!
		Have some fun with your family, play some games, tell some jokes, and make them smile.
		Remember to stay safe.
	Tuesday	We are going to carry on from last week's work on The Lorax.
		Today I would like you to imagine that you have a little seed that needs planting. Your seed
		will turn into a plant or tree that grows into whatever you like.
English		I would like you to write a paragraph or two describing what your seed looks like, what
		your tree/plant looks like and what you will get from your tree. Try to include adjectives, al-
		literation, similes, adverbs, fronted adverbials, conjunctions and commas to punctuate your
		sentences correctly.
		It can be as wild as you like. For example,
		My silver, shimmery seed will turn into an enormous, rainbow coloured tree that is as tall as
		Big Ben. The luxurious, lava coloured leaves are sparkly and heart shaped. Gracefully, they
		sway in the wind and create an angelic tune like a chorus of birds.



		<u>St Puits Peet C.E. Printing School</u>						
······································		Miniature, fluffy, yellow monkeys grow out of the beautiful golden tulips that form in the centre of each leaf. The smile of the microscopic monkey is so infectious, you can't help but smile back.						
	Wednesday	I would like you to use the work you created yesterday to write your own version of The Lorax story. You can either write it on your computer or on some paper. You can use the same structure of the story and change what the trees turn into, you can change the characters, the place where the story is set. It is completely up to you. To make you story great try to include; paragraphs, adjectives, capital letters, commas, full stops, inverted commas ("speech marks"), similes, alliteration, adverbs, conjunctions and a range of sentence openers.						
	Thursday	https://www.bbc.co.uk/bitesize/topics/zpbbkqt/articles/zbv72sg Click on the link above and scroll down to the video on growing vegetables to get some ideas.						
		Make a set of instructions on how to help your plant or tree grow. Think about what your seed is growing into and what it might need to help it grow. Remember to use imperative (bossy) verbs when writing instructions e.g. pour, put, water. Again you can make your instructions unique, they don't have to be the basics (water, sunlight, air). There is a template below on English Thursday to help you.						
	Friday	In the work pack I have included a comprehension on the Lorax. You need to read the questions carefully and then answer them \bigcirc						
		Daily Activities						
Maths		I have included some worksheets on multiplication and division. Pase check you are completing the correct year group — if you want to try and do both that is AZING. Make sure you go onto TT Rockstars this week, I have been on many times, so if you go on to arena and then on our class, I might be on to challenge you.						
Art	Draw or make	(using junk modeling) your seed and plant or tree that you have invented for English.						



Science	Watch the video about what plants need to grow and then complete the activity below. https://www.bbc.co.uk/bitesize/clips/z9f87hv
Computing	Don't forget you can go on Espresso coding You could create a Powerpoint presentation about The Lorax.
Religious Education	Watch the video again of Joseph and his technicolour dream coat. https://www.youtube.com/watch?v=MKW6ylouF1s Please feel free to skip the video to 1:14 to hear the story This week, can you retell the story using the storyboard template in the pack?
P.E	https://www.youtube.com/user/thebodycoach1 Every morning at 9am, Joe Wicks streams a live PE lesson. It is 30minutes long, if you don't tune in at that time, you can access it at any time on his YouTube channel, follow the link above.
PSHE	This week we are looking at the labeling of films and their suitability. There are a few slides to read and then an activity that you can either print off and then cut and stick on to the second activity sheet or you can print off the second activity sheet and write the answers into the correct boxes.



English - Thursday Year 3

You will need:	
Firstly	_
	_
Secondly	_
	_
Finally	_
	_ _

English - Thursday Year 4

		_
\ \v_0	u will need:	<
10	a will need:	
\geq		\leq
1.		
2.		
		ر
3		
ა.		

St Paul's Peel C.E. Primary School

Reading comprehension



me:			

1. Who were the characters in the story?	
2. Why is Tneedville different from our city?	
3. Name the animals that lived among the Truffula Trees.	
4. What happened when Once-ler cut the first Truffula tree?	
5. What are 3 words the Once-ler used to describe the Lorax?	





Great Galapagos

- 11 Thank you for joining us today; my name is David and
- 22 I will be your tour guide. The Pacific Ocean and the
- 30 enchanted volcanic islands of Galapagos are places unlike
- 40 any other. They are home to an incredible collection of
- 49 animals who have adapted to the harsh landscape around
- 58 them. Most of them were discovered by an astounded
- 69 Charles Darwin on his first trip to these islands over two
- 72 hundred years ago.
- 83 On our right, you can see one of the islands' most
- 90 remarkable inhabitants the giant tortoise. There are
- 102 hundreds of them on the beach at any time, lying in the
- 112 sun to warm their blood and gather energy. Many may
- 124 be older than you are right now and some will live for
- 130 over one hundred years. Impressive, right?



Quick Questions



1. Who discovered most of the animals on the Galapagos Islands?



Sum up the second paragraph in 20 words or less.



3. How has the author made the Galapagos Islands sound special within the text?



 Name one other creature you could expect to see on this tour.





Stage: 3

Words ending with the /g/ sound spelled '–gue' and the /k/ sound spelt '–que.' These words are French in origin.

List: 27

Name:



Spellings	1 st Attempt	2 nd Attempt	3 rd Attempt	4 th Attempt	5 th Attempt
vague					ė į
league					3//
plague					
tongue					9
fatigue					6
antique					
unique				O. C.D.	
grotesque					
mosque				Y	
plaque					

Year 3 – Spelling activity.





vague	league	plaque	tongue	fatigue
antique	unique	grotesque	mosque	plaque

/k/ ending

/g/ ending





Stage: 4 Some words have similar spellings, root words and meanings. We call these word families. Today's lists has 'sol word family' and 'real word family' words.

List: 27
Name:



Spellings	1st Attempt	2 nd Attempt	3 rd Attempt	4 th Attempt	5 th Attempt
solar					ŽIV/A
solution					~ Y//
soluble					11/
insoluble					0.00
dissolve					7
real					0
reality				SAD	
realistic					
unreal				V	
realisation					

Year 4 – Spelling activity.



Stage: 4 Some words have similar spellings, root words and meanings.

List: 27 Name:



Spelling	s
solar	
solutio	n
soluble	
insolub	le
dissolv	e
real	
reality	
realisti	С
unreal	
realisat	tion

а	i	х	r	р	s	r	С	t	m	u	n	r	e	а	L
b	n	m	٧	L	j	e	j	k	j	m	h	e	a	g	z
s	s	0	i	W	h	a	h	g	i	k	f	s	d	q	n
0	0	V	r	e	a	L	i	s	а	t	i	0	n	d	У
L	L	w	Х	h	m	i	d	0	r	h	g	L	С	e	0
u	u	t	d	i	s	S	0	L	٧	e	W	u	b	f	x
t	b	s	У	j	d	t	e	a	L	٧	n	b	С	g	p
i	L	Ь	k	С	q	i	e	r	r	e	a	L	i	t	у
0	e	n	a	z	m	С	f	g	u	p	t	e	L	r	s
n	S	t	u	r	e	a	L	e	s	a	t	i	0	n	q

Can you find your spellings hidden in this word search?





Complete the table by turning these adjectives into adverbs. The first one has been done for you.

Adjective	Adverb
happy	happily
gentle	
true	

Can you write a definition for each of these homophone words? Use a dictionary to help.

ρεαce _____

piece _____

Add a suitable subordinating conjunction to this sentence:

Dolphins breath oxygen _____ they are mammals.

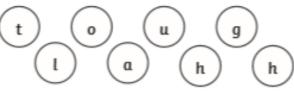
Can you add all the missing punctuation to this sentence?

Can you think of a good idea asked Ben. Fill in the missing word - 'a' or 'an' - in this sentence.

Cerise went to the shop and she bought

____ dozen eggs and ____ Easter card.

Mr Whoops has been juggling with the letters from one of his Y3 spelling words. Can you spot what it is? Two have been done for you.'



ı_____h







Place a comma after the fronted adverbial in the sentence and
then underline the subordinate clause.
With his arms outstretched the evil

pea shouted at the shocked crowd.

Can you fill the spaces using the dcorrect word?
(there/their/they're)
1. They put on coats.
2 was a squirrel in the garden.

Think of two different adverbs that could describe this verb:)
"What was that noise?" asked the boy	
"What was that noise?" asked the boy	

_	Whoops has lost all c
,	om this word family. him to find two of them?
cent	
cent	
9/2	
LA SI	
-	

Tick all the sentences that contain a conjunction.
After he had breakfast, Clinton set off for school.
He ate a chocolate mousse after his sandwich.

Explain what is wrong about this sentence and correct it.
The yoga instructor are demonstrating the pose to the class.

Maths - Year 3

1. How many 5s are there in 25? (25 ÷ 5 = ?)

2. How many 4s are there in 36? $(36 \div 4 = ?)$

3. How many groups of 8 are there in 16? (16 \div 8 = ?)

4. How many 3s are there in 15? (15 \div 3 = ?)

5. How many 4s are there in 44? $(44 \div 4 = ?)$

- 6. 8 8 0
- 8. 8 8 8

10. 8 96

- 7. 3 42
- 9. 4 64



Will there be any remainders... (Use the grid to work out your answers.)

11. If you divide 41 sweets by 4?




12. If you share 34 sweets by 3?



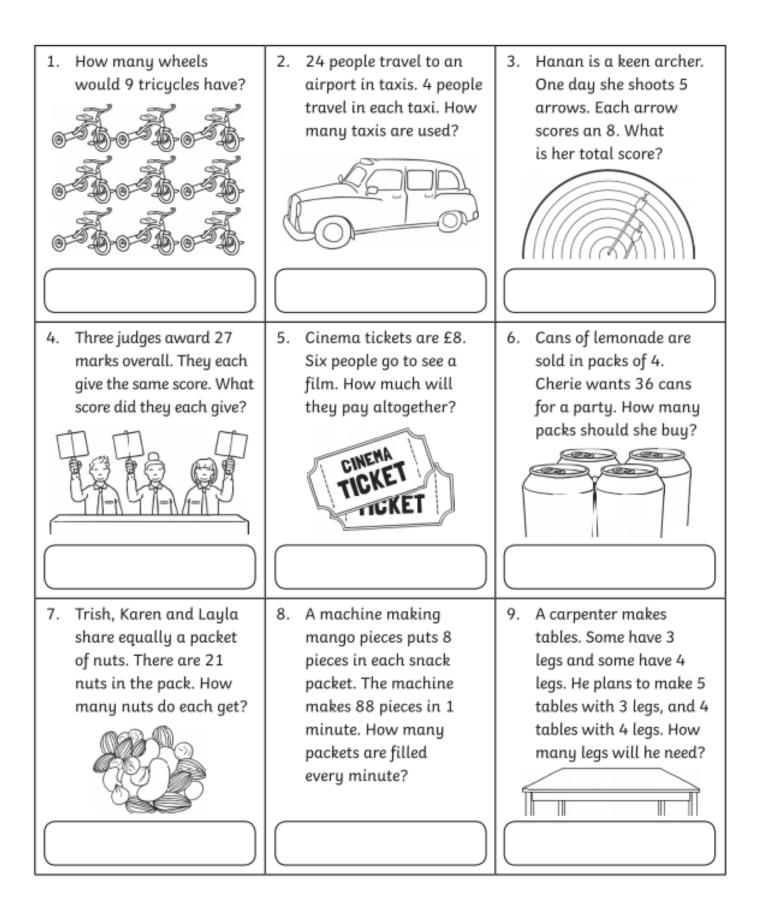
13. If you divide 53 sweets by 4?

14. If you share 50 sweets by 5?



* . * * .







+


6 ÷ 2 =	10 ÷ 2 =	20 ÷ 2=	21 ÷ 5 =	12 ÷ 2 =	10 ÷ 5 =	30 ÷ 3 =
10÷10 =	15 ÷ 3 =	15 ÷ 2 =	16 ÷ 3 =	9 ÷ 2 =	2 ÷ 2 =	6 ÷ 3 =
40 ÷ 4 =	5 ÷ 2 =	21 ÷ 2 =	16 ÷ 5 =	31 ÷10 =	10 ÷ 3 =	10 ÷10 =
10 ÷ 3 =	13 ÷ 2 =	11 ÷5=	21 ÷ 5 =	41 ÷10 =	3 ÷ 2 =	51 ÷10 =
35 ÷ 5 =	25 ÷ 5 =	50 ÷10 =	17 ÷ 5 =	20 ÷ 2 =	30 ÷ 5 =	30 ÷ 3 =
9 ÷ 3 =	12 ÷ 3 =	8 ÷ 2 =	22 ÷ 5 =	35 ÷ 5 =	18 ÷ 2 =	14 ÷ 2 =


If there is a remainder of 1 colour the box green. If there is a remainder of 2 colour the box prown.


If there is no remainder leave the box white.












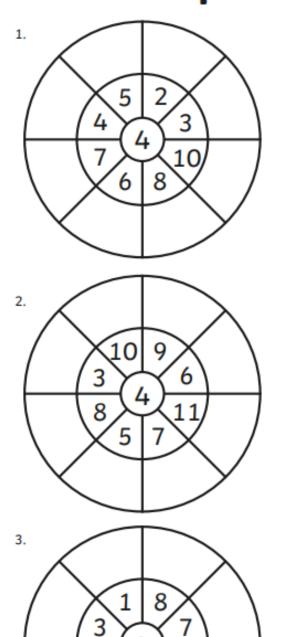


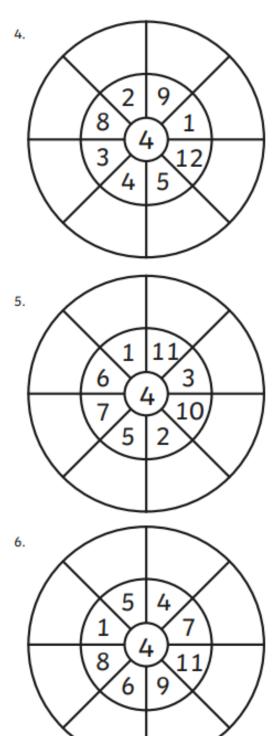
St Paul's Peel C.E. Primary School Year 3 - Mental Maths

1)	5 + 7	
2)	Half of 10	
3)	How many sides?	
4)	12 - 5	
5)	Write down the number one hundred and eighty-two	
6)	40 + 6	
7)	Double 8	
8)	5 x 3	5
9)	What is the next number? 24, 23, 22, 21, 20,	
10)	What is the value of the digit 5 in the number 57?	
11)	How many TENS make 40p?	
12)	A football costs £10. How much do 3 footballs cost?	
13)	How many minutes in an hour?	
14)	What is 10 more than 23?	
15)	How much money?	р
16)	I am facing north. I turn a half-turn. What direction am I facing now?	



4 Times Table Multiplication Wheels







<u>Maths</u> - Year 4

1.					
			3	6	
x			3	2	

2.			
		4	6
x		3	3

3.			
		1	6
×		3	3

4.			
		1	4
x		2	3

5.			
		2	5
х		3	6

6.			
		3	5
X		5	6

7.			
		3	4
X		2	3

8.			
		4	3
X		3	3

9.			
		4	2
х		2	5

10.			
		4	6
x		1	6

11.			
		5	2
x		2	6

12.			
		3	2
x		5	2

Now try

 $135 \times 3 =$

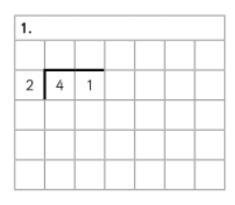
Show your working out 😂

 $172 \times 2 =$

 $352 \times 4 =$

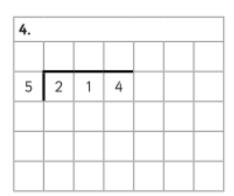
St Paul's Peel C.E. Primary School

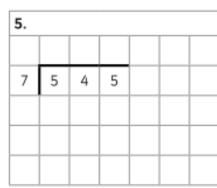




2.					
8	2	5	7		

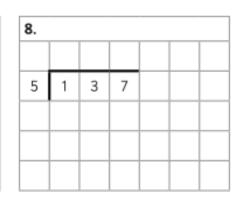
3.					
9	3	9	9		





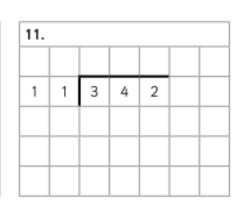
6.								
9	8	6	7					

7.					
5	4	3	3		



۹.								
7	4	3	9					

10.							
8	4	8	9				



12.							
1	2	2	9	8			

St Paul's Peel C.E. Primary School



1	5	6	3	1	5		1	1	8	1	9	5		2	0	7	3	6	0
1	5	9	5	2	5		1	2	6	2	8	8		1	1	9	6	2	5

Order the answers to the calculations in order of smallest to largest.


smallest	•		 largest

Alice receives a jar of 2250 beads for her birthday. She wants to create necklaces to sell at the Valentine's Day school fayre. There will be 14 beads on each necklace. How many complete necklaces can she make?

_____ complete necklaces.

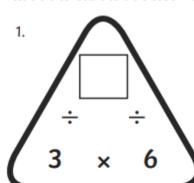


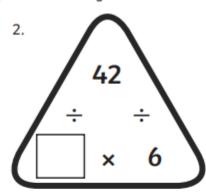


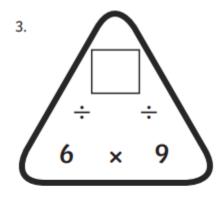


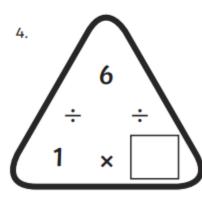


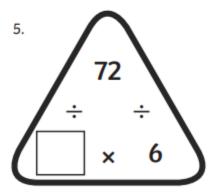
Fill in the blanks in these multiplication triangles.

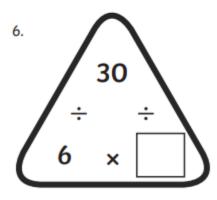


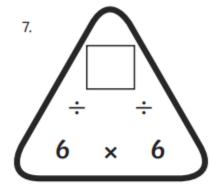


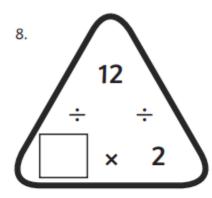


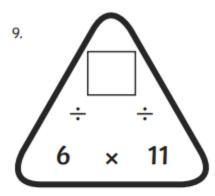


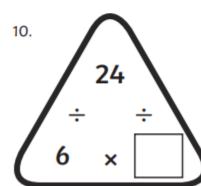


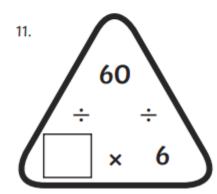


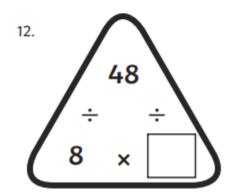










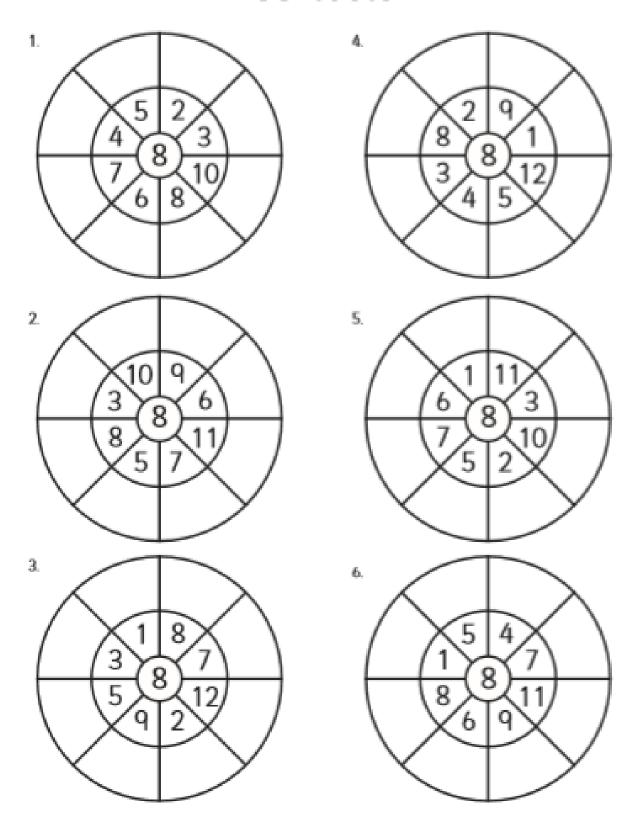


St Paul's Peel C.E. Primary School Year 4 - Mental Maths

1)	Work out 14 + 5 + 6	
2)	How many sides does a pentagon have?	
3)	What number is halfway between 12 and 20?	
4)	20 – 4	
5)	Write down the number three hundred and seven	
6)	Fill in the missing number 156 = 150 +	
7)	What is the missing number in this sequence? 2, 5, 8, 11, 14, 17,	
8)	5 x 6	
9)	Which of these numbers is not even? 12, 28, 57, 32, 46, 70	
10)	What is the value of the digit 3 in the number 735?	
11)	I have £1. I spend 45p. How much do I have left?	
12)	What is the name of this shape?	
13)	How many groups of 3 make 15?	
14)	The date is the 15 th March. What will the date be in a week's time?	
15)	What is double 43?	
16)	An apple costs 23p. How much do 3 apples cost?	р



8 Times Table Multiplication Wheels





What does a plant need to grow? Write why the plant needs each of these things to help it grow.

Air	Sunlight
Se	il
Water	Space





<u>Religious Education – Year 3</u>

Can you retell the story of Joseph and the Technicolour Dreamcoat?





<u>Religious Education – Year 4</u>

Can you retell the story of Joseph and the Technicolour Dreamcoat?

PSHE - Looking at which films are suitable for you



The role of the BBFC

Lots of children and families love watching films and videos. But some films and videos have things in them that can make children feel worried, confused or uncomfortable. The British Board of Film Classification (BBFC) wants children to feel happy when they watch a film or video, so check what is in them first.



The BBFC was set up in 1912 and has been providing age ratings for films for over 100 years. Part of the role of the BBFC is to listen to what children, parents, carers and teachers think, and look at how families really decide what to watch. Research projects with children and parents are carried out across the country and the information gathered is used to make sure the advice is accurate.





The BBFC age ratings

The BBFC uses age ratings and symbols and provides explanations about films, videos, and some films and series viewed online.

This helps children and their parents decide what to watch, or what might not be suitable.

For the same reason, the BBFC also helps to block some things online using parental controls, and make sure that some companies stop children under 18 using their websites.











Matching activity - support



For adults only



For everyone (universal) — should be suitable for children aged four years and over



For 15 year olds and over



For most people (but some scenes might not be suitable for younger children and might be a bit upsetting for some children)—parents and carers should check the film first)



For 12 year olds and over. Under 12s can watch if accompanied by an adult at the cinema.



Description activity - challenge

U	
PG	
12A 12	
15	
18	