



Term: Summer 2

Teacher & Year Group: Miss McInnes Class 3

Week 16



Home Learning Hi class 3!

I can't believe it has been so long since we were last in the classroom, we are now coming into the 16th week of Home Learning. I hope you are all trying hard with your work and I can't wait to see and hear about what you have been doing when we are all back in school!

I have sent some more lessons for you to get on with and I hope you are regularly practicing your reading, handwriting and times tables.

> I hope to see you all soon, Miss McInnes

Daily Activiti	<u>ies</u>
Monday	I have included the front cover of a book. I want you to look at the picture and have a think about what you would name the book. Then I want you to write a short paragraph of what you think the book would be about. Be as creative as you like! Use your imagination, remember this is what you think and now what the book is actually about. Go to Monday's resources.
Tuesday	Using the cover of the book, I want you to write 5 different sentences about what you see. Remember you need to use your imagination. What do YOU think is happening? This will help you form your sentences. Go to Tuesday's resources.
Wednesday	I would like you to write lots of adjectives to describe each character based on what you see, you could create a spider diagram for each character. Once you have done that, I would like you to write 3 sentences using conjunctions to describe both characters. For example: The girl has long brown hair, but the boy has short brown hair. Go to Wednesday's resources.





Thursday		I have included a picture with some more information about the characters in the book. I would like you to add to your list from yesterday, stating their differences and then create at least 3 comparative sentences showing their similarities and differences. Go to Thursday's resources. I have included a template; I want you to draw and write about what you think/want to be on the other side of the tunnel. It could be as magical as you want it to be.		
	Go to Friday's resources. I have included a reading comprehension which looks at using prediction and inference skills, grammar and spelling sheets to complete.			
	This week I have set some work on shape. This includes, properties of shapes, lines of symmetry and angles. Try your best to complete it ☺ Make sure you go onto TT Rockstars each week too.			
Maths				
Art	This week's art work links in with Friday's English lesson. I would like you design your own fantasy land. If you walked through the Tunnel, what would your magical, mystery land look like on the other side. Design it however you like, you could use ideas from last week and design a map of what would be in your land.			
Science	https://www.bbc.co.uk/bitesize/topics/zgssgk7/articles/zqbcxfr https://www.youtube.com/watch?v=nTVOH8-xb11&feature=youtu.be Watch the videos about pollination and complete the sheet below in the resources.			
Computing	Don't forget you can go on Espresso coding or practise your computing skills by typing up a story or creating a powerpoint.			
Geography	As this week's work has a focus on tunnels. I would like you to research into tunnels and provide a fact file. What is a tunnel? Why do we have tunnels? What are they used for?			
P.E		at 9am, Joe Wicks streams a live PE lesson. It is 30minutes long, if you don't tune in at that time, you		



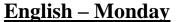





	can access it at any time on his YouTube channel, follow the link above.
	https://www.youtube.com/results?search_query=cosmic+kids+yoga I have also included a YouTube link for Cosmic Kids Yoga – these videos are great as they tell a story through Yoga.
PSHE	Linking to this week's English work, we are looking at relationships and feelings. There are four scenarios and a game to play with a family member or friend.










Can you guess my title?





$\underline{English-Tuesday}$



5 Sentence Challenge

Using the cover of the book, I want you to write 5 different sentences about what you see. Remember you need to use your imagination. What do YOU think is happening? This will help you form your sentences.		
Sentence 1	Can you include two adjectives to describe the picture? You could describe the day, the child, or where she is.	
Sentence 2	Can you use a verb and an adverb to describe what the child is doing?	
Sentence 3	Can you include speech? Is someone on the other side talking to the child? What is the child saying?	
Sentence 4	Can you write a sentence using a simile? This could describe the child, what she is wearing, what she is doing or describe the area the child is in.	
Sentence 5	Can you write a sentence using a fronted adverbial? Remember this goes at the start as is followed by a comma. It could tell you about the time, place,	

frequency, manner, or degree the action happened.





English - Wednesday

I would like you to write lots of adjectives to describe each character based on what you see, you could create a spider diagram for each character.

Once you have done that, I would like you to write 3 sentences using conjunctions to describe both characters. For example: The girl has long brown hair, **but** the boy has short brown hair.





Once upon a time there lived a sister and brother who were not at all alike. In every way they were different.








<u>English – Thursday</u>.





The sister stayed inside on her own, reading and dreaming. The brother played outside with his friends, laughing and shouting, throwing and kicking, roughing and tumbling.

Comparison Vocabulary.

Whereas

Unlike

In comparison

Compared to

Similarly

In contrast

Despite


Although

Now you have read a little more about each character. I would like you to add to your list from yesterday, stating their differences and then create at least 3 comparative sentences showing their similarities and differences.





English - Friday



This story is called 'The Tunnel' by author Anthony Browne. Was your prediction at the start of the week similar or different?

Knowing that it is called 'The Tunnel' and a child is crawling through it, what do you think could be on the other side?

I have included a template. I want you to draw and write about what you think/want to be on the other side of the tunnel. It could be as magical as you want it to be.

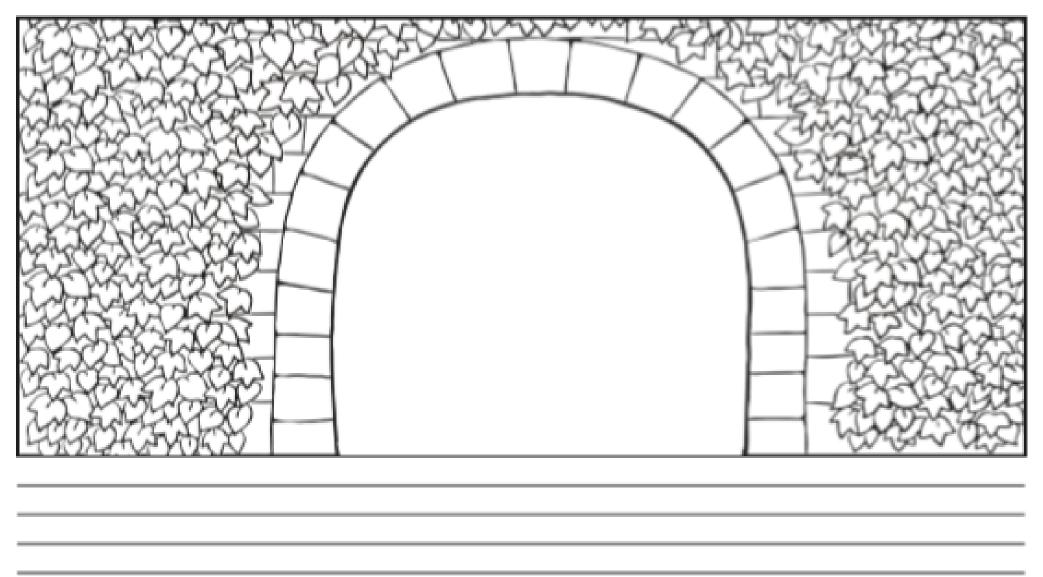
- A rollercoaster park,
 - A mystical forest,
- A land full of chocolate, like Charlie's chocolate factory,

You choose! Use your imagination.





Where The Tunnel Takes Me








Reading comprehension

Prediction and Inference.

Study the picture and then complete the questions on the next page.







Questions.

1. Predict what is going to happen in this picture

2. How does this picture reflect the characters personalities?

3. How might the girl be feeling in bed?

4. Who could be hiding under the bed?





Spellings

Stage: 3	Challenge Words.	
List: 32	Name:	Spelling 3



Spellings	1 st Attempt	2 nd Attempt	3 rd Attempt
difficult			ġ n
important			
length			
perhaps			
position			6
<mark>pre</mark> ssure			
question	Mn.	SSED	
strange			Man
special			
purpose			






Spellings activity

Stage: 3 Challenge Word List: 32 Name:	S.	Secullage 2	
Spellings	Use your list	of spelling words to rewrite	
difficult	the list in alphabetical order.		
important			
length	- 1.	6.	
perhaps	2.	7.	
position			
<mark>pre</mark> ssure	3.	8.	
question	4.	9.40	
strange			
special	5.	10.	
purpose			






Grammar



Can you spot the TWO spelling mistakes in Mr Whoops' homework?
Can you help him to spell them correctly?
Sir Isaac Newton is fameous because he made a very inportant discovery in science.



Can you tur plurals?	n these words into	d
goose	:	
penny		

	conjunction	noun
a consonant?		
a vowel?		

Write a suitable sentence:	conjunction in this
The pirate look	ed through his
telescope	he could see if
the enemy wer	e approaching.

Maths

Shapes and their Properties

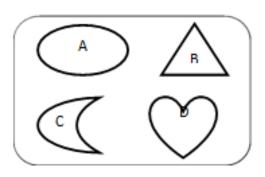
Shape	2D or 3D	Number of Sides/ Edges	Number of Vertices	Number of Faces
Square				
Cube				
Rectangle				
Cuboid				
Triangle				
Triangular				
Prism				
Pentagon				
Pentagonal				
Prism				
Hexagon				
Hexagonal				
Prism				
Octagon				
Octagonal				
Prism				
Circle				
Cylinder				
Cone				



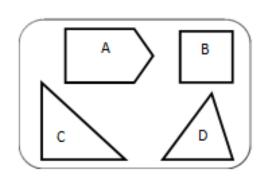
ODD ONE OUT

I – Circle the <u>odd one out shape</u> in each box and explain why the shape does not belong to the set.

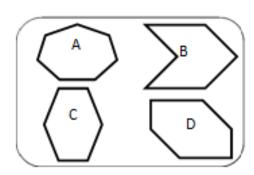
WORD BANK: straight, curved, sides, vertices, types of shape (circle, semicircle, oval, heart, triangle, quadrilateral, square, rectangle, kite, rhombus, trapezoid, pentagon, hexagon, octagon,...)



Shapedoesn't belong to the set
 because:



Shapedoesn't belong to the set
 because:



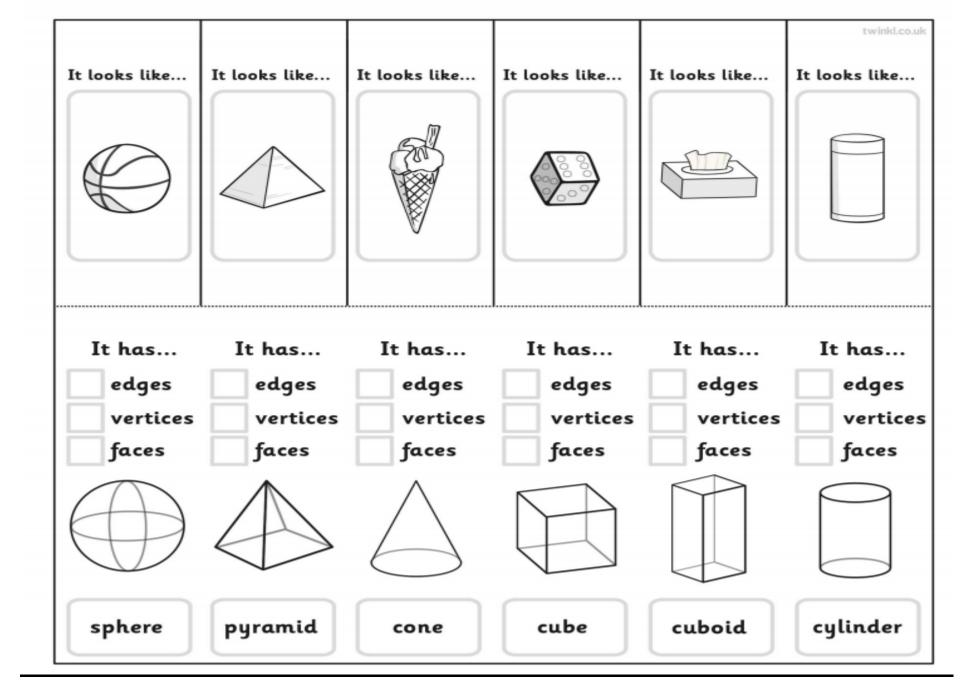
3) Shapedoesn't belong to the set because:



- Draw a shape that has 4 equal sides.
- Draw a shape that has 3 equal sides.
- Draw a shape that has four corners.
- Draw a shape that has no corners.
- 5. Draw a shape that has five sides.
- 6. Draw a shape that has six corners.
- Draw a shape that has three corners.
- 8. Draw a shape that has one face.
- Draw a pattern using 4 squares and 4 triangles. Count all the corners.
- Draw a pattern using 2 squares, 2 triangles and two circles. Count all the corners.









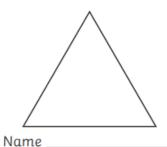


Word	Bank octagon	6 sides	8 sides
triangle △ △ guadrilateral	circle (
***************************************	_		
pentagon 🗅	oval 🔾		
hexagon 🔿	square 🗌		
rectangle 🗌	kite 🗸		
rhombus /	trapezoid 🔼	<u>Sorting</u>	
		2D Shapes	1 curved side
No right angles		<u> </u>	1 541 754 5145
		3 sides	
All sid	es are equal	4 -: 4	5 vertices
		4 sides	







Investigating Lines of Symmetry



Sides ____

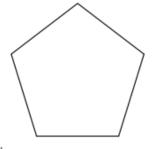


Lines of Symmetry _____



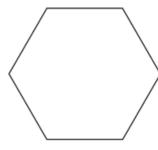
Name

Lines of Symmetry _____

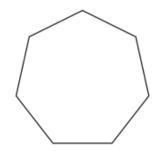


Sides _____

Lines of Symmetry _____



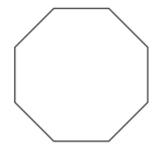
Lines of Symmetry _____



Name _____

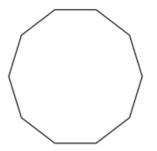
Sides _____

Lines of Symmetry _____



Name _____

Lines of Symmetry _____



Name _____

Sides

Lines of Symmetry _____





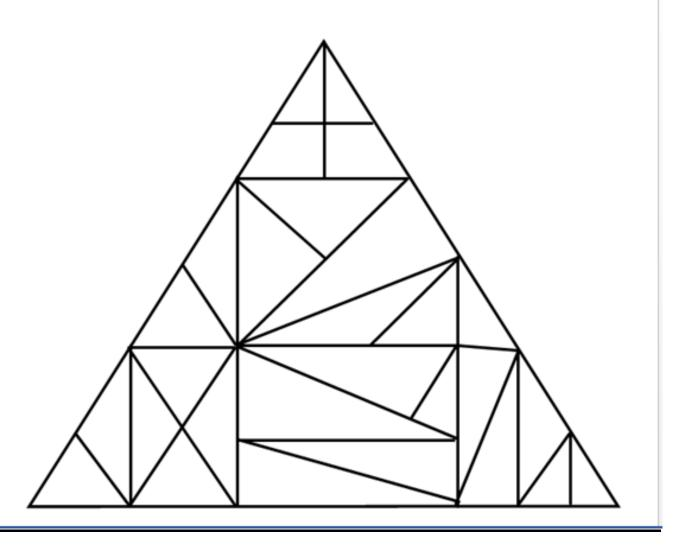
Types of Angles Worksheet

Look at these different angles: Write the type of angle: 2. 1. Right Angle - a square 90°. Obtuse Angle - is greater than a right angle but less than a 5. straight line (as anything over 180° is a reflex angle). 7. 8. Acute Angle - is smaller than a right angle.





How many triangles can you find in this shape?

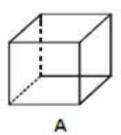


Shapes and their Properties

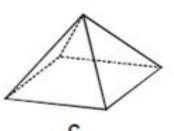
Shape	2D or 3D	Number of Sides/ Edges	Number of Vertices	Number of Faces
Square				
Cube				
Rectangle				
Cuboid				
Triangle				
Triangular				
Prism				
Pentagon				
Pentagonal				
Prism				
Hexagon				
Hexagonal				
Prism				
Octagon				
Octagonal				
Prism				
Circle				
Cylinder				
Cone				



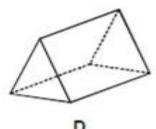
Look at the diagrams showing 3-D shapes.

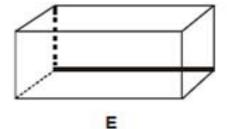






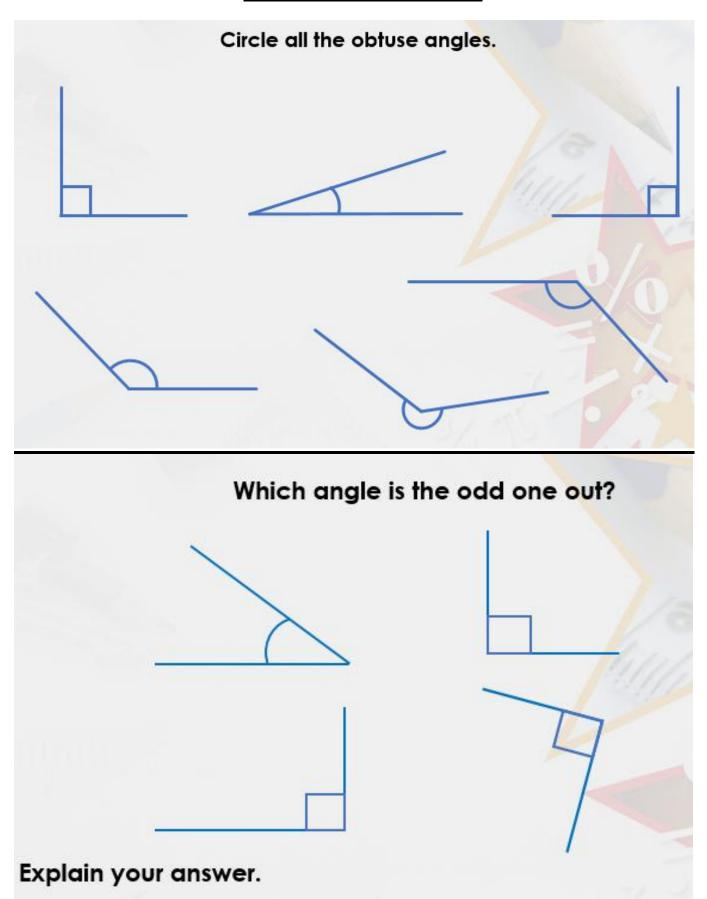
B



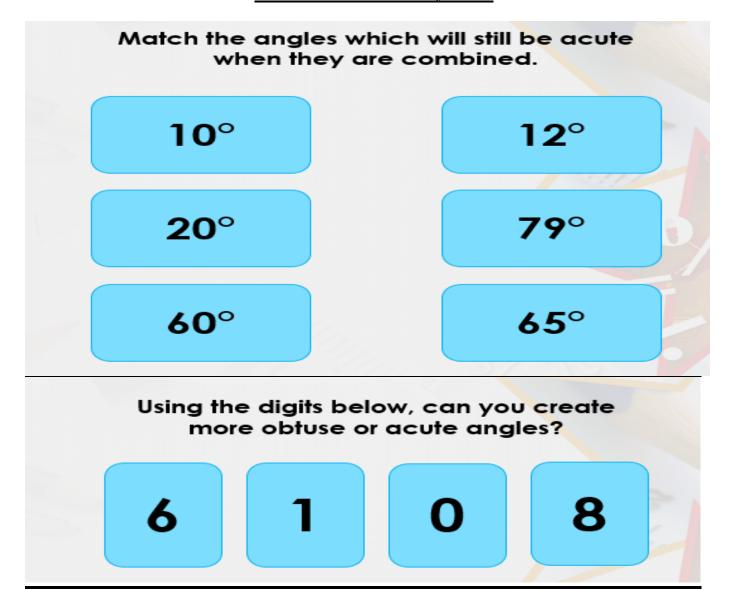


One of the shapes has one square face and four triangular faces. Write the letter of this shape.

Two of the shapes have six faces. Write the letters of these shapes.









Mental Maths

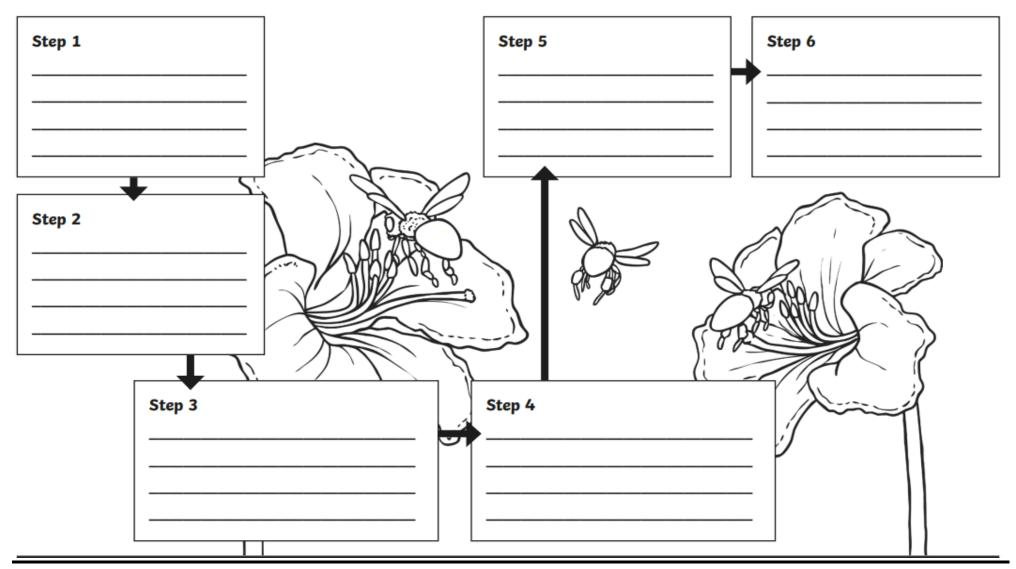
1)	62 – 11		
2)	4 + 8 + 11		
3)	700 + = 782		
4)	What fraction is shaded?		
5)	The time is 4:30pm. What will the time be in an hour and a half?		
6)	Write down the number seven hundred and sixty.		
7)	Subtract the number of days in a week from the number of months in a year.		
8)	What is the next number: 36 39 42 45 48		
9)	How many lines of symmetry?		
10)	Frazer has 4 TENS. Sally has 25p. How much more does Frazer have?		
11)	Write down the time quarter past 3 in digital time.		
12)	12 children get into teams of 3. How many teams?		
13)	4 cars need new tyres fitting. How many tyres?		
14)	Tyler is 1m 6cm tall. Joe is 10cm shorter. How tall is Joe?		
15)	How many 50s make 200?		
16)	Which is longest? 6 inches 6 mm 6 feet 6 cm		

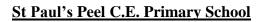




Science

The Pollination Process









PHSE





How Can You Help?

Noah is playing with a ball in the playground when an older pupil takes it away from him.



How can you help Noah?

How Can You Help?

Someone called Toby stupid because he didn't get anything right in the spelling test.



How Can You Help?

Someone hit Lily in the playground and called her a mean name.



How Can You Help?

No one will play with Oliver at playtime, even though he asked to join in the games.







Emotions Board Game

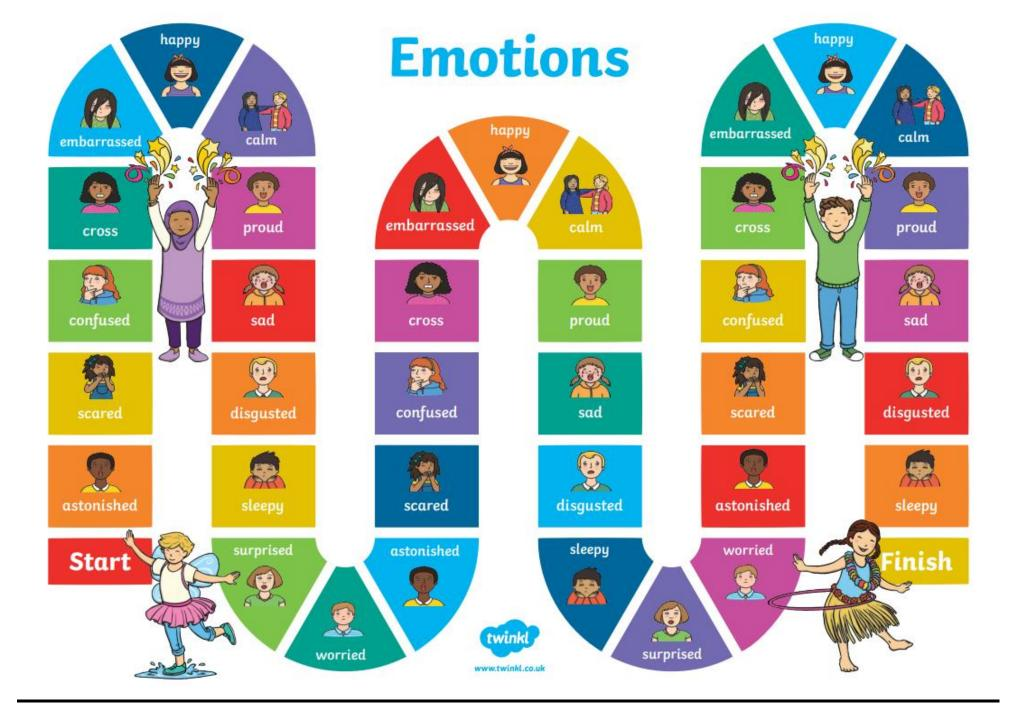
Instructions

Roll the die and move your game piece that number of squares. Read the emotion written in the square and say a time when you have felt this emotion e.g. I feel happy when I am riding my bike.

The game can be for 2-4 players. The first player to get to the end wins!









Why do we use Tunnels?



Geography

Can you define what a Tunnel is?

When was the first Tunnel made? What was it used for?

<u>Picture</u>