
#### Addition to 10

Solve the calculations to work out what colours to use.



pink = 4 brown = 7

blue = 5 yellow = 8

green = 6 orange = 9




Add the number of things and write your answers in the box.





#### Addition to 10

Solve the calculations to work out what colours to use.



brown = 4

pink = 8

yellow = 5

green = 9

blue = 6

peach = 10



#### Addition to 10

Solve the calculations to work out what colours to use.



blue = 2 brown = 8


pink = 4 yellow = 9

grey = 6 orange = 10



#### Addition to 10

Solve the calculations to work out what colours to use.



grey = 2

brown = 8


blue = 4

green = 10

yellow = 6






























### Addition to 20 Colour by Number

1,2,3 = pink 6, 7, 8 = purple skin tone = 10 11, 12 = blue

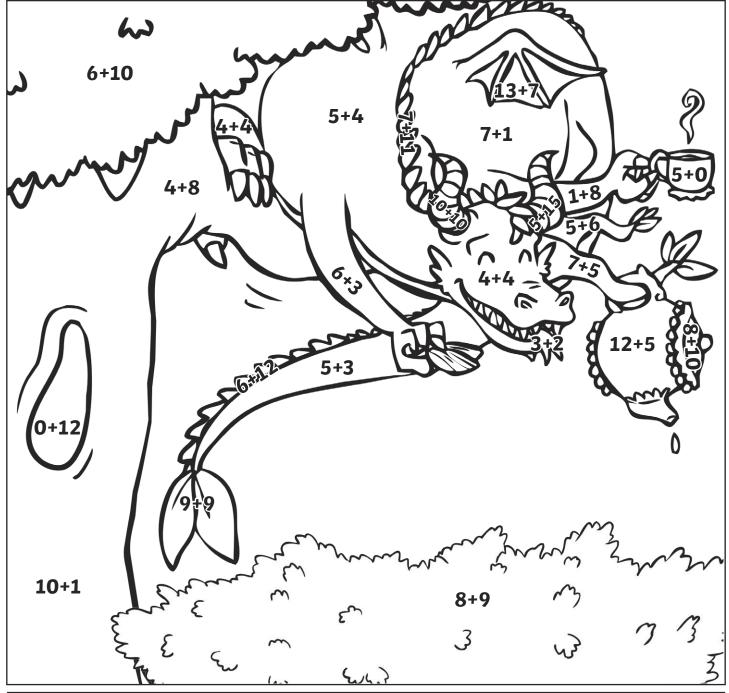





### Addition to 20 Colour by Number

5, 6 = pink 8, 9 = red 11, 12 = brown


16, 17 = green 18, yellow 20 = orange
































Cut around the shapes, but be careful!



































































astronauts



fairies



divers



mermaid



tea party



dragon



wizard



fairy queen



shell



golden coin



space rocks



dragon scale



wands



fairy crown





