



**Term: Summer 2** 

Teacher & Year Group: Miss McInnes Class 3

Week 17



# Home Learning Hi class 3!

I can't believe it has been so long since we were last in the classroom, we are now coming into the 17<sup>th</sup> week of Home Learning. I hope you are all trying hard with your work and I can't wait to see and hear about what you have been doing when we are all back in school!

I have sent some more lessons for you to get on with and I hope you are regularly practicing your reading, handwriting and times tables.

> I hope to see you all soon, Miss McInnes

	Daily Activitie	<u>es</u>
	Monday	We are continuing with last week's story, The Tunnel. Today, I would like you to listen to the story
		following the YouTube link and then retell the story using the storyboard template.
		Go to Monday's resources.
	Tuesday	Today, I would like you to list different reasons to support Jack wanting to go in the tunnel and
		support Rose against going through the tunnel.
		Go to Tuesday's resources.
English	Wednesday	Using yesterdays work, can you create a dialogue between Rose and Jack arguing their points for and against going through the Tunnel.  Go to Wednesday's resources.
	Thursday	Write a diary entry in the role of Rose stating the day's events. How did you feel about Jack wanting to go into the tunnel and then actually going into it? How did you feel when he turned into stone? Use lots of emotion in your diary entry.  Go to Thursday's resources.
	Friday	Jack's untold story! Today, YOU are Jack! Tell me what happened when you crawled through the tunnel. How did you feel? What did you see? Be as imaginative as you can and write your own story. <i>Go to Friday's resources</i> .
	I have included	a grammar and spelling sheets to complete.







	Daily Activities
Maths	This week I have set some work covering all of the topics you have studied during the academic year. Try your best to complete it all.  Make sure you go onto TT Rockstars each week too.
Art	This week's artwork links in with our English story. I would like you to make a tunnel out of junk modeling.
Science	https://www.youtube.com/watch?v=Rz7zmSIvrtA&index=5&list=PLcvEcrsF_9zLl1enZ2h4kF396AtH90d9F Watch the video about transporting water. Attached in the resources below is an experiment sheet. Using a flower or a celery stick (ideally with leaves) and some food colouring you can conduct your own experiment to watch how plants transport the water from the roots/ stem to the leaves and petals. Look in the resources below and complete the sheet. If you have not got any food colouring use the video to complete your experiment.
Computing	Don't forget you can go on Espresso coding or practise your computing skills by typing up a story or creating a powerpoint.
Geography	https://www.youtube.com/watch?v=PAgjtU4g7ck Watch the link about The Channel Tunnel. Can you write down some facts about it. Who built it? Where is the tunnel? How long is the tunnel? Why was the tunnel built? Plus some fun facts.
P.E	https://www.youtube.com/user/thebodycoach1 Every morning at 9am, Joe Wicks streams a live PE lesson. It is 30minutes long, if you don't tune in at that time, you can access it at any time on his YouTube channel, follow the link above.
	https://www.youtube.com/results?search_query=cosmic+kids+yoga I have also included a YouTube link for Cosmic Kids Yoga – these videos are great as they tell a story through Yoga.






### $\underline{English-Monday}$

First you need to listen to the story of The Tunnel, I have included a YouTube link for you to do this. Once you have done that, using the storyboard template below, I would like you to retell the story. You need to draw pictures and write a short summary under each picture to tell me what happens from the beginning to end.

# https://www.youtube.com/watch?v=ZGNRdhNbvbQ













# English – Tuesday

Today I want you to think of the reasoning for and against going through the Tunnel. Jack is all for going in the Tunnel, he really wants to go through, whereas Rose doesn't want to go in. Jot notes down to reason why they should or shouldn't go through the Tunnel.

Jack FOR



Rose AGAINST





# English – Wednesday

Using your ideas from yesterday, today I would like you to create a short dialogue between Rose and Jack. You need to argue each point in your speech, Jack really wants to in the Tunnel so you need to persuade Rose to go in, but Rose really doesn't want to so you need to argue back with Jack saying why it is such a bad idea.

I have included a list of words you can use for your reporting clause.

Remember your inverted commas "go around the spoken words then, your reporting clause comes after this is who said it and how it was said "No, I don't want to go into the Tunnel Jack!" Shouted Rose.







#### English - Thursday.





Then, little by little, it began to move. Her brother was there.

"Rose! I knew you'd come," he said. They ran back, through
the forest, through the wood, into the tunnel, and out again.


Together.

Today, I would like you to write a diary entry in the role of Rose. Starting with how you didn't want to go and play out with your brother and you definitely didn't want to go in the tunnel. However, your brother wouldn't listen, and he went anyway! Then this crazy thing happened where he turned into stone, express how you felt and what you did to bring him back! Remember to use lots of emotion in your writing, you don't need to use speech in a diary.





#### English - Friday



Nobody knows the mystery of what happened to Jack between him crawling into the tunnel and his sister finding him as a stone statue.

To this day Jack has kept his story a secret, but now it is time to tell it.







Your 'Untold Story of Jack' needs to be told in the first person because you are telling the story from Jack's point of view.

You could even write your story in a diary style.

On your story planner make sure your story begins with Jack entering the tunnel and end with Rose rescuing him.

Be as creative as you like! You are JACK! Tell your story of what happened from the moment you entered the tunnel, what was it like inside the tunnel, what was on the other side? How did you turn into stone? Why? Use your imagination, write your own story or diary entry as Jack.



# Spellings Year 3

Stage: 3	Revision – spelling rules we have learned in Stage 3.
List: 33	Name:

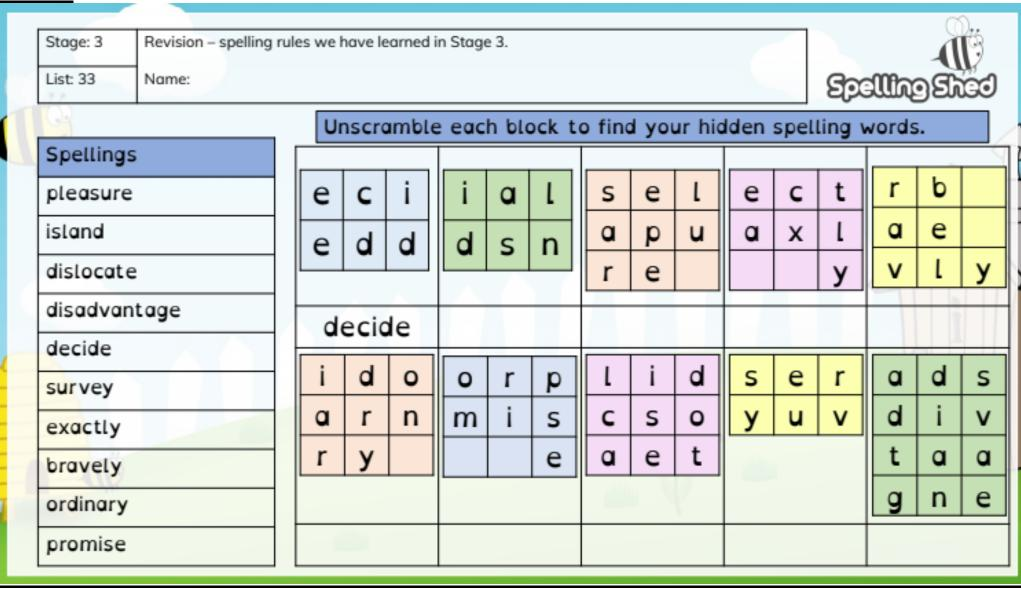


Spellings	1st Attempt	2 <sup>nd</sup> Attempt	3 <sup>rd</sup> Attempt	4 <sup>th</sup> Attempt	5 <sup>th</sup> Attempt
pleasure					
island					
dislocate					
disadvantage					0
decide					P
<mark>su</mark> rvey					8
exactly	11111			S. S.D.	
bravely				100	
ordinary				V	
promise					



# **Spellings activity**

# Year 3







# Grammar Year 3

#### Section 1

Mr Whoops has made TWO clumsy spelling mistakes in his sentence. Can you underline them and correct them?

During my literacy lesson, I wrote a sentance that ended with a qwestion mark.

#### Section 3

Underline all the verbs in this sentence:

Rebecca sat down on the chair and folded her arms.



#### Section 5

Can you think of a compound noun to match each definition?

An event that happens once a year to celebrate when you were born:

A witch might ride on one of these:

#### Section 2

Can you add an adjective to this sentence?

The \_\_\_\_\_ swimmer glided through the water.



#### Section 4

Tick the sentence that is a command.

Have you been at school today?

I won an award at the gymnastics competition.

Get to bed straight away.



#### Section 6

Choose a vowel. Write the name of an animal beginning with your chosen letter.







# **Maths**

a	263 + 5 =	b	502 - 4 =	С	176 + 50 =
d	790 - 50 =	е	39 + 600 =	f	892 - 700 =

Using a formal written method, find the answers:





a) Write down calculations that could be estimated as follows. One has been done for you:

#### Estimate

#### Possible calculation

b) Use this calculation to answer the following:





a) Write in the missing numbers:

Solve these problems:

**b)** Sonny has £4.50. He wants to buy a present for his dad that costs £6.25. How much more money does he need to save?



- c) Jack, Tom and Leanne have collected World Cup football cards. Jack has 46, Tom 59 and Leanne 124.
  - i) How many more does Leanne have than Tom?



1.

a) Complete the missing boxes in this sequence:

				4 10	3 10	2 10	Ì
- 1	(	I	l .				,


**b)** Ring  $\frac{8}{10}$  of these apples.



c) Write the answer to this calculation as a fraction.

2.

There are 12 counters on the table. Calculate:



$$\frac{1}{2}$$
 of 12 =

$$\frac{1}{4}$$
 of 12 =

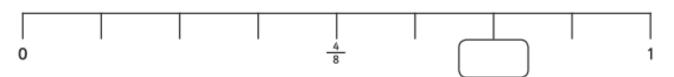
$$\frac{3}{4}$$
 of 12 =

$$\frac{1}{6}$$
 of 12 =

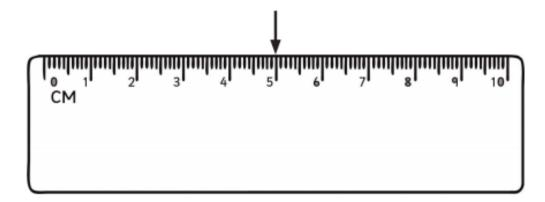
$$\frac{2}{3}$$
 of 12 =

3.

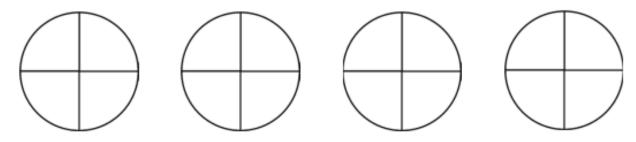
a) Write the missing fraction in the box on the number line.



b) The arrow on the ruler shows 5cm. Draw an arrow to show  $8\frac{1}{2}$  cm.



c) Shade 2 ¾ of these shapes.



4.

a) Ring the fractions that are equivalent to  $\frac{1}{2}$ .

<u>3</u>

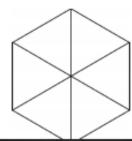
5 8

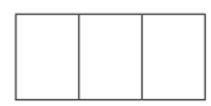
2

3

12

b) Shade the same fraction of these 2 shapes.







5.

$$\frac{2}{q} + \frac{5}{q} = \left( \right)$$

$$\frac{7}{8} - \frac{5}{8} =$$

••••••••••

6.

Write these fractions in order of size, smallest first:

$$\frac{1}{3}$$
  $\frac{1}{5}$   $\frac{1}{2}$   $\frac{1}{8}$ 

	 1	
	 1	
I	 	

smallest

7.

a) Janet has 12 buns. Her friends and her eat  $\frac{1}{3}$  of them? How many do they have left?



b) Jack and Chen have 12 sweets each. Jack eats  $\frac{1}{3}$  of his sweets. Chen eats  $\frac{1}{4}$  of her sweets.

Who eats more sweets?

c) Tom bakes an apple pie. If he cuts it into 6 pieces, and serves  $\frac{1}{3}$  of the pie. How many pieces are left?





1.	
a) Draw a quadrilateral (use a ruler):	b) Draw an octagon (use a ruler):
c) Name these shapes and tick the properties t	hat are true:
	Properties
	Number of faces:
	Number of vertices:
	Number of edges:
Name of shape	
Name a shape with the following properties	:
7 faces	
15 edges 10 vertices	
<b>5</b> of the faces are rectangles.	
Name of shape	
d) With a ruler, draw any lines of symmetry the	ese shapes have:



e) write the name of the shape	s in the correct place in the Ca	rroll alagram.
Cylinder Cube	Cone	Cuboid
	Has at least one curved face	Has no curved faces
Has at least one square face		
Has no square faces		
2.		
a) Circle the angles that are sm	aller than a right angle.	
	<i>d</i>	
3.		
<ul> <li>a) Write how many right angle.</li> </ul>	s has each shape?	
	•	
right angles	right angles	right angles



<b>b)</b> How many right angles is $\frac{1}{2}$ of a complete	turn?
c) The turtle is facing South. After three right	angle turns clockwise, where will he be facing?
North	
West ← → Eas	t  He will be facing
South	
d) Circle the angle that is larger than a right	angle.
A	
Complete the description of each drawing:	
	a) These lines are:
	b) These lines are:

	c) This line is:
	d) This line is:
В ———	e) Line B isthan line A.

$$\frac{4}{5}$$
 + = 1
$$450 - = 310 + 100$$



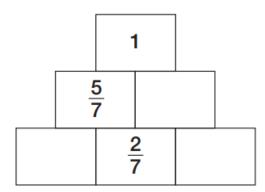
# Complete the sequences.

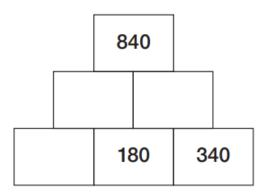
0	50	100		250	
44		36	32		20

Here are two addition pyramids.

The two numbers below add to make the number above.

#### Complete each addition pyramid.

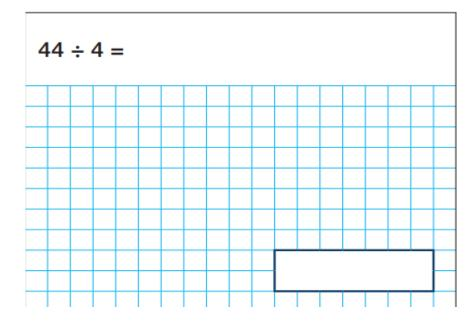


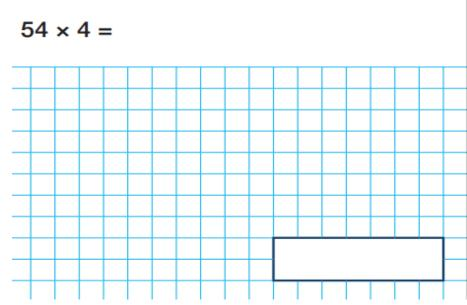






# Subsect Street S



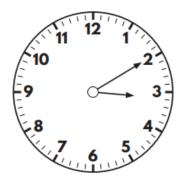




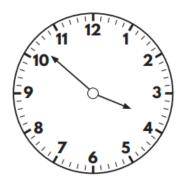


Joe is walking home from school.

He leaves school at this time.

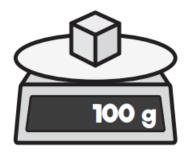


He arrives home at this time.




How many minutes does it take Joe to walk home?

Sam weighs a cube.



He adds two more identical cubes and one cylinder to the scale.



How much does the cylinder weigh?

minutes



# **Science**


# Suck It Up! A Celery Experiment

A plant's stems are like a framework or skeleton. Most plants have a main stem that grows out of the ground. Thinner stems grow from the main stem.

The function of a plant's stem is to transport water and nutrients from the roots to the leaves, flowers or fruits.

Celery is a vegetable made up of long fibrous stalks or stems on which leaves grow.





Underground, a celery plant's roots absorb water. Then the water is transported around the plant along "tubes" in its stems.

The tiny dark spots are the tubes for transporting water and nutrients. Pieces of celery stalk

If you've bitten into raw celery, you may have noticed that it's stringy and tricky to chomp through. The stringy bits may even have got stuck in your teeth! This is because the tubes in the celery stalks are tough, making them effective pathways for water to travel along.

A celery stalk's tubes are perfect for us to investigate how water is transported in the stems of plants.

# Let's Investigate

#### Equipment:

- Water
- · A glass
- · A teaspoon
- · Blue food colouring
- · A knife and chopping board
- · A celery stalk (with leaves)
- · A ruler

#### Method:

- 1. Fill a glass with 3 cm of water.
- 2. Put two teaspoons of blue food colouring into the water and mix well.
- Whilst being supervised by an adult, carefully use a knife to cut the bottom 2cm from a celery stalk.
- 4. Stand the celery stalk in the blue water. Over the next 3 days, observe and record what happens to the celery stalk and leaves.

Prediction	
predict that	
	1.00
Results	
Day 1	

Drawing and/or photograph of celery stalk in glass.	Written observations
	***************************************
	***************************************
	***************************************



Day 2	
Drawing and/or photograph of celery stalk in glass.	Written observations
	***************************************
Day 3	
Drawing and/or photograph of celery stalk in glass.	Written observations
	<b></b>
	<u> </u>
Conclusion	
My results show that	
What questions do you have about how wat around plants? How could you investigate th	
• • • • • • • • • • • • • • • • • • • •	



# Geography Fact sheet template

